

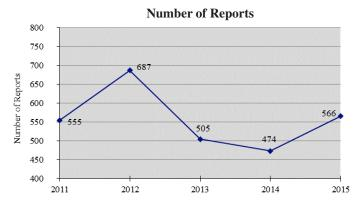
Volume 18, Issue 1

News & Views About the Ohio Municipal Finance Industry

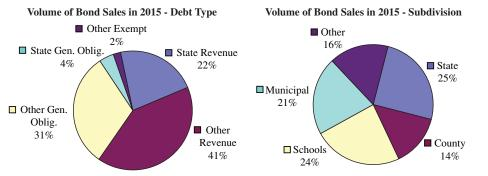
Year End Statistics

2015 proved to be a productive year for OMAC. During the year, OMAC produced approximately 566 reports. A breakdown of the 2015 reports is as follows:

| Description | Number of Report |
|--------------------------------|------------------|
| Weekly (Competitive) Notes | 22 |
| Weekly (Competitive) Bonds | |
| Post Sales Notes (Purchaser's) | 1 |
| Post Sales Bonds (Purchaser's) | 71 |
| Special Notes (Requested) | |
| Special Bonds (Requested) | |
| Mortgage Revenue | |
| Hospital Reports | |
| Industrial Development Revenue | |
| Informational Statement | |
| University | |
| Election Reports | |
| Public Utility | 4 |
| Revenue | |
| Total Reports Released | |



The graphs below highlight the 2015 Ohio Bond Sales by Subdivision and Debt Type. Similar to 2014, the State of Ohio was Primary Issuer with approximately 25% of the overall volume.



OMAC Board of Trustees:

Chairperson/President

Omar Ganoom Boenning & Scattergood, Inc., Columbus

Treasurer

Jeff Freese KeyBanc Capital Markets, Cleveland

Trustees

Michael Burns Robert W. Baird & Company, Columbus

Amber Burke *RBC Capital Markets, Cincinnati*

Marvin Founds Fifth Third Securities, Columbus

Christopher Johns Sweney Cartwright, Columbus

Patrick King Stifel, Nicolaus and Company, Incorporated, Columbus

Timothy McCabe Huntington Capital Corp., Columbus

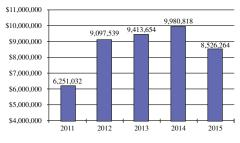
Mark Miller PNC Capital Markets, Columbus

Municipal Advisor Representatives

David Conley Rockmill Financial Consulting, LLC, Lancaster

Stephen Szanto Sudsina and Associates LLC, Vermilion

Bond and Over One Year Note Sales (-000- omitted)



2015 November Election Results

Voters approved 85% of Ohio's school district levies in the November 3, 2015 general election. Of the ninety-nine (99) school district tax levies on the ballot, eighty-four (84) were approved while fifteen (15) were defeated.

Of the twenty-one (21) bond issues on the ballot, school districts represented the majority with fifteen (15) followed by municipalities with five (5). Of these, sixteen were considered large - \$10,000,000 or greater, five (5) were considered intermediate - \$5,000,000 to \$9,999,999. Voters approved thirteen (13) or \$388,185,615 while rejecting eight (8) or \$283,572,195.

The following tables show the results of the bond issues and school tax levies submitted at the November 3, 2015 general election. The results were compiled with the assistance of the County Boards of Election, and the office of the Secretary of State.

Bond Issues

The following table compares this years results with those of the past four years.

| | | , | TABLE I | | | |
|------|---------------------|--------------------|--------------|---------------------|--------------------|--------------|
| YEAR | VOLUME SUBMITTED | VOLUME APPROVED | PCT. APP. | NUMBER SUBMITTED | NUMBER APPROVED | PCT. APP. |
| 2015 | \$671,757,810 | \$388,185,615 | 57.8% | 21 | 13 | 61.9% |
| 2014 | \$785,188,203 | \$475,718,370 | 60.6% | 25 | 10 | 40.0% |
| 2013 | \$1,909,751,950 | \$1,254,674,020 | 65.7% | 35 | 15 | 42.9% |
| 2012 | \$839,285,850 | \$486,925,397 | 58.0% | 31 | 15 | 48.4% |
| 2011 | \$539,305,075 | \$108,582,782 | 20.1% | 22 | 6 | 27.3% |

The second table shows by issue size, the volume and number of each submitted, and the volume and number of each approved (including ratio approved).

| | | TABL SUBMITTED | | APPR | OVED | |
|--------------|---------------|-------------------|---------------|--------|------|-------|
| Issue Size* | Volume | No. | Volume | % Vol. | No. | %No |
| Large | \$637,110,917 | 16 | \$358,538,722 | 56.3% | 9 | 56.3% |
| Intermediate | \$34,646,893 | 5 | \$29,66,893 | 85.6% | 4 | 80.0% |
| Small | 0 | 0 | 0 | 0.0% | 0 | 0.0% |
| TOTAL | \$671,757,810 | 21 | \$388,185,615 | 57.8% | 13 | 61.9% |

The third table show by subdivision classification, the volume and number of issues approved.

| | | TABLI | | | -NUMBER | |
|-----------------|---------------|---------------|--------|-----------|----------|--------|
| | Submitted | Approved | % App. | Submitted | Approved | % App. |
| County | \$0 | \$0 | 0.0% | 0 | 0 | 0.0% |
| Municipality | \$40,200,000 | \$35,200,000 | 87.6% | 5 | 4 | 80.0% |
| Township | \$0 | \$0 | 0.0% | 0 | 0 | 0.0% |
| School District | \$591,557,810 | \$312,985,615 | 52.9% | 15 | 8 | 53.3% |
| Miscellaneous | \$40,000,000 | \$40,000,000 | 100.0% | 1 | 1 | 100.0% |
| TOTAL | \$671,757,810 | \$388,185,615 | 57.8% | 21 | 13 | 61.9% |

The fourth table shows further breakdown of the volume and number of issues approved for school districts.

| | | TABLI | | | -NUMBER | |
|--------------|---------------|---------------|--------|-----------|----------|--------|
| | Submitted | Approved | % App. | Submitted | Approved | % App. |
| City S/D | \$271,699,193 | \$172,419,193 | 63.5% | 6 | 4 | 66.7% |
| Local S/D | \$319,858,617 | \$140,566,422 | 43.9% | 9 | 4 | 44.4% |
| Jt. Voc. S/D | 0 | 0 | 0.0% | 0 | 0 | 0.0% |
| TOTAL | \$591,557,810 | \$312,985,615 | 52.9% | 15 | 8 | 53.3% |

School District Tax Levies

The first table shows the total new millage levies submitted (number and volume), and also the results thereof.

| | | TA | BLE I | | | | | | | |
|---|-----|----------|-------|------|---------|----------|-----|------|---------|------|
| | Sub | Approved | | | | Defeated | | | | |
| Туре | No. | Millage | No | Pct. | Millage | Pct. | No. | Pct. | Millage | Pct. |
| Current Expense* | 6 | 22.99 | 4 | 66.7 | 13.85 | 60.2 | 2 | 33.3 | 9.14 | 39.8 |
| Emergency | 4 | 23.10 | 3 | 75.0 | 18.20 | 78.8 | 1 | 25.0 | 4.90 | 21.2 |
| Permanent Improvement | 18 | 25.93 | 7 | 38.9 | 6.50 | 25.1 | 11 | 61.1 | 19.43 | 74.9 |
| TOTAL *Includes Current Operating | 28 | 72.02 | 15 | 50.0 | 38.55 | 53.5 | 14 | 50.0 | 33.47 | 46.5 |

The second table shows the total renewal millage levies submitted (number and volume), and also the results thereof.

| | | TAI | BLE I | I | | | | | | | |
|--|-----------|---------|-------|----------|---------|--------------|-----|----------|---------|------|--|
| | Submitted | | | Approved | | | | Defeated | | | |
| Туре | No. | Millage | No | Pct. | Millage | Pct. | No. | Pct. | Millage | Pct. | |
| Curr Exp & Perm Impr** | 1 | 1.70 | 1 | 100.0 | 1.70 | 100.0 | 0 | 0.0 | 0.00 | 0.0 | |
| Current Expense | 29 | 164.70 | 29 | 100.0 | 164.70 | 100.0 | 0 | 0.0 | 0.00 | 0.0 | |
| Emergency | 21 | 101.02 | 20 | 95.2 | 97.0 | 96.0 | 1 | 4.8 | 4.02 | 4.0 | |
| Permanent Improvement | 20 | 43.60 | 20 | 100.0 | 43.60 | 100.0 | 0 | 0.0 | 0.00 | 0.0 | |
| TOTAL | 71 | 311.02 | 70 | 98.6 | 307.00 | 98. 7 | 1 | 1.4 | 4.02 | 1.3 | |
| *Millage and percent for these issues are calculated with the individual Current Expense and Permanent Improvement categories. | | | | | | | | | | | |

The third table gives a three year comparison (General Elections) by levy type, the total new millage submitted and approved, with the ratio approved.

| TABLE III | | | | | | | | | |
|-----------------------|-------|-------|---------------|--------|-------|--------|--------|--------|---------------|
| | | 2015 | | | 2014 | | | 2013 | |
| | Subm. | App. | <u>% App.</u> | Subm. | App. | % App. | Subm. | App. | <u>% App.</u> |
| Current Expense | 22.99 | 13.85 | 60.2 | 108.93 | 30.45 | 28.0 | 149.29 | 69.07 | 46.3 |
| Permanent Improvement | 25.93 | 6.50 | 25.1 | 33.86 | 13.06 | 38.6 | 28.16 | 2.50 | 8.9 |
| Emergency | 23.10 | 18.20 | 78.8 | 73.94 | 21.14 | 28.6 | 198.21 | 49.46 | 25.0 |
| TOTAL | 72.02 | 38.55 | 53.5 | 216.73 | 64.65 | 29.8 | 375.66 | 121.03 | 32.2 |

MARKET UPDATE

GENERAL OBLIGATION

Note and Bond Interest Rates for October thru December

The following graph compares Ohio short-term note rates with the Bond Buyer's 20 year bond index. The short-term rates represent actual rates reported to OMAC by Ohio purchasers and reported on OMAC's weekly calendar.



Moody's Launches New Issuer Comment Report for Local Government Issuers

Moody's has launched a new research publication, the Issuer Comment Report. The Issuer Comment Report provides an assessment of the most recent credit information for most US local government issuers with outstanding Moody's general obligation and related ratings. The reports present a summary of key economic, demographic, financial and operating information within the context of Moody's ratings methodology and do not announce rating actions.

The Issuer Comment Reports will provide the bond market with updated credit information for US cities (including othe municipalities such as towns and villages), counties and school districts, including for many issuers with no current or recently-published Moody's research. Many of these are small and infrequent debt issuers, but have ratings that Moody's reviews annually.

The new reports will also benefit issuers because they provide them with a single reference source for their Moody's general obligation (and related) ratings, annually updated research on their credit, and updated economic and demographic data used in Moody's local government general obligation methodology.

If you have any questions regarding this new research report, please contact either Chandra Ghosal at 212.553.1095 and chandra.ghosal@moodys.com or Brien Wigand at 212.553.0299 and brien.wigand@moodys.com.

© 2015 Moody's Corporation, Moody's Investors Service, Inc., Moody's Analytics, Inc. and/or their licensors and affiliates (collectively, "MOODY'S"). All rights reserved.

Best Wishes Linda....

Lead Analyst Linda Weiss retired after 44 years of service to OMAC. As OMAC's primary report writer, Linda was instrumental in providing timely information about Ohio bond and note issues and tracking outstanding issuer debt.

Linda looks forward to spending time with her family especially her two grandchildren.

OMAC would like to thank Linda for her many years of exceptional service and wish her the best in her future endeavors.

SUSAN CAVE, OF THE OHIO Municipal league retires

Susan has lead the Ohio Municipal League as their Executive Director since 1994; prior to that she served as their Assistant Director.

Susan has been a strong supporter of the cities and villages of the State of Ohio, representing their interests at the State Legislature and providing numerous training programs for the League's members.

Susan has been a good friend to the Ohio Municipal Advisory Council for over thirty years.

OMAC congratulates her on a job well done!

CALENDAR

Calendar of Issuer Conferences & Outings for 2016

| NAME | EVENT | DATE | LOCATION |
|---------------|---|--|---|
| CAAO | Summer Conference | June 8 – 10 | Kalahari Conference Center - Sandusky, Ohio |
| | Winter Conference | Nov. 16 – 18 | Embassy Suites - Dublin, Ohio |
| СТАО | Spring Meeting | May 17 - 19 | Columbus Marriott NW at Tuttle Crossing – Dublin, Ohio |
| | Fall Meeting | November 15 - 17 | Columbus Marriott NW at Tuttle Crossing – Dublin, Ohio |
| GFOA | National Conference | May 22 – 25 | Metro Toronto Convention Centre– Toronto, Canada |
| | Annual Golf Outing | July 25 | Worthington Hills Country Club- Worthington, Ohio |
| | Annual Fall Conference | September 21 - 23 | Hilton Columbus / Polaris - Columbus, Ohio |
| | Advanced Accounting Seminar | August 3 - 4 | Niagara Event Center - Put-In-Bay, Ohio |
| MFOA (OML) | OML Annual Conference MFOA Annual Conference Northeast Ohio Golf Outing North-Central Ohio Golf Outing | October 26 - 28 October 26 - 28 TBD TBD | Renaissance Hotel – Columbus, Ohio Renaissance Hotel - Columbus, Ohio TBD Woussickett Golf Course – Sandusky, Ohio |
| NACO | National Conference | July 22 – 25 | Long Beach Convention Center – Long Beach, CA |
| OAPT | Annual Conference | October 5 – 7 | Salt Fork State Park Lodge – Cambridge, Ohio |
| | National Conference | August 14 - 16 | Amway Grand Plaza Hotel – Grand Rapids, Mich. |
| | Public Fin. Officer Training | June 13 – 17 | Kalahari Conference Center – Sandusky, Ohio |
| | CPFA Maintenance Program | June 16 – 17 | Kalahari Conference Center – Sandusky, Ohio |
| | Hot Topic Seminar | April 29 | Dutch Heritage Restaurant – Bellville, Ohio |
| OASBO | Treasurers Deep Dive | February 9 | OASBO Offices – Columbus, Ohio |
| | Treasurers Deep Dive II | March 8 | OASBO Offices – Columbus, Ohio |
| | Annual Workshop | April 12 – 15 | Greater Columbus Convention Center – Columbus, Ohio |
| | New Treasurers Survival Sem. | May 18 | OASBO Offices – Columbus, Ohio |
| OMCA | Annual Conference Ethics & HB 9 New Council Orientation / Urban Renewal Leadership Dev. & | July 18 - 21 March 18 September 22 | Embassy Suites – Dublin, Ohio New Lexington, Ohio Mayfield Heights, Ohio |
| OSBA | Parliamentary Procedures | November 10 | Bucyrus, Ohio |
| | Capital Conference | November 13 – 16 | Columbus Convention Center – Columbus, Ohio |

(T) - means date or place is tentative.

Red lettering means revised or updated events.

| CAAO - County Auditor's Association of Ohio (614) 228-2226 www.caao.org |
|---|
| CTAO - County Treasures Association of Ohio (614) 517-5072 www.ohiocountytreasurers.org |
| GFOA - Government Finance Officers Association (614) 221-1900 www.ohgfoa.com |
| MFOA – Municipal Finance Officers Association of Ohio (614) 221-4349 www.omlohio.org |
| NACO - National Association of Counties (614) 221-5627 www.naco.org |
| OAPT - Ohio Association of Public Treasurers (440) 576-3944 www.ohioapt.org |
| OASBO - Ohio Association of School Business Officials (614) 431-9116 www.oasbo-ohio.org |
| OMCA – Ohio Municipal Clerks Association (614) 221-4349 www.omca.us |
| OSBA - Ohio School Boards Association (614) 540-4000 www.ohioschoolboards.org |

If your organization has other events scheduled that you would like to see listed here, please contact OMAC at 800-969-6622 or email us at chris@Ohiomac.com.